Audit Report

Mobile Network Performance in Canadian markets in 2023





(\mathbf{I})

Drivetest campaign — Intro

The leader in mobile benchmarking, umlaut, has analyzed the mobile networks in Canada with regards to mobile network performance. This audit report was commissioned by Rogers.

umlaut tested and measured the performance of voice and data services using a Samsung Galaxy S21+ 5G and a Samsung Galaxy S22 Ultra 5G, benchmarking the typical user experience on the Canada networks. The testing was conducted in cities and towns as well as on connection roads, using a moving vehicle as drivetest only between 27.03.2023 and 07.06.2023. As the de–facto industry standard, our benchmarking methodology focuses on customer–experienced network quality and covers a wide range of mobile services. Today, more than 200 mobile networks in more than 120 countries are being evaluated by our unique scoring methodology. It allows a technical analysis that is unprecedented in its level of detail and enables comparisons between the network performance and capability of each mobile network. Our public benchmarks as well as the certificate benchmarks help network operators to demonstrate how well they are delivering wireless connections to consumers, business users and enterprises and reveals the areas of improvement.

umlaut Test DetailsTest Devices - Voice
& Conversational AppSamsung Galaxy S21+ 5GTest Devices - DataSamsung Galaxy S22 Ultra 5GSamplesVoice: ~37000 — Data: ~310000 per operatorTest TypeDrive Test (in vehicle testing)Test DatesDrive test: 47 measurement days, 27.03.2023 - 07.06.2023

Testing area



ŧ

umlaut report

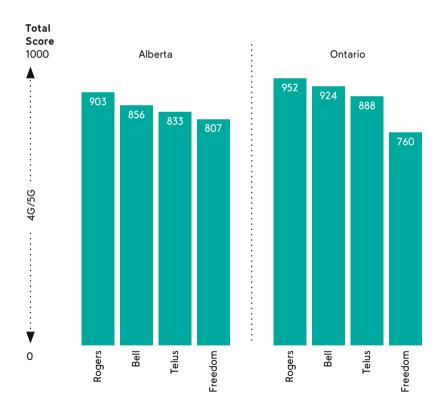
3

Provinces — Score Overview

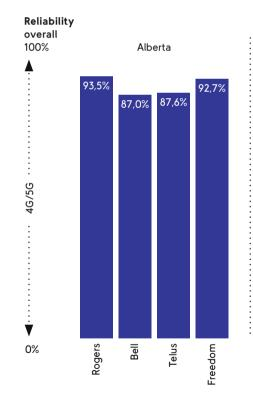
Overall results



Overall reliability




Achieved score according to umlauts methodology.



The graphs show the overall session reliability of the mobile networks as achievement level in percent according to umlauts methodology.

4



ŧ

5

Cities — Score Overview

Overall results



Overall reliability

Total score (max. 600)

	Rogers	Bell	Telus	Freedom	Videotron
Edmonton	565	506	496	495	_
Hamilton	561	551	525	480	_
Ottawa	579	542	537	439	-
Quebec	577	543	530	_	544

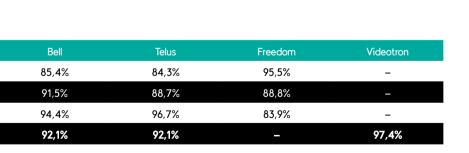
(|)

Reliability overall

	Rogers
Edmonton	97,2%
Hamilton	94,5%
Ottawa	98,1%
Quebec	100%

The graphs show the overall session reliabum umlauts methodology.

Achieved score according to umlauts methodology.



The graphs show the overall session reliability of the mobile networks as achievement level in percent according to

ŧ

Key takeaways

- Rogers leads the provinces of Alberta and Ontario in overall mobile network performance overall and has the highest reliability.
- In the tested cities of Edmonton, Hamilton, Ottawa and Quebec, Rogers achieved the highest overall score and the highest reliability.





ŧ

9



umlaut – Part of Accenture umlaut communications GmbH Am Kraftversorgungsturm 3 · 52070 Aachen · Germany

Hakan Ekmen · Global Networks Lead, Comms Industry cell +49 151 571 33 235 · hakan.ekmen@accenture.com

www.umlaut.com